

ARTICLE AN OVERVIEW OF ACADEMIC STUDIES WHICH EXAMINED WEB 2.0, SOCIAL MEDIA AND SOCIAL NETWORK

Sezer Kanbul*

Department of Computer Education and Instructional Technology, Ataturk Faculty of Education, Near East University, Mersin 10 Turkey, Cyprus

ABSTRACT

The objective of this study is to provide a description of studies which examined Web 2.0, social media and social network between the years 2011 and 2017. The study uses descriptive survey model and is described by content analysis which is a qualitative research method. "Web 2.0, social media, social networking, social network and Facebook" keywords were used while scanning the articles. The sample of the study includes 141 scientific articles in Turkish language which can be found Google scholar, Dergi Park and Ulakbim Turkish databases. Percentage and frequency values were used in analyzing the data obtained from the studies. The study concluded that literature search and survey studies were conducted on Web 2.0, social media and social network in Turkey although experimental studies were not at desired level, that Facebook, Twitter and YouTube tools were studied in particular, and that the scientific studies examined in the study used/desired to use web 2.0, social media and social network with the purpose of education, communication and rapid sharing of news/information. It is expected that this study will light the way of other researchers who are considering conducting research in this area.

that it ensures bi-lateral, simultaneous social interaction and information sharing [2][3][4].

social media and social network includes new generation internet applications.

Overdrive Interactive [11] which includes 230 social media tools in 23 categories.

expresses several communication network instruments" [8][9][10].

One of the fundamental needs of individuals is the desire to interact with people around them and share

their knowledge, feelings and opinions [1]. One important opportunity provided by Web 2.0 applications is

Web 2.0 is an idea which was started as a brainstorm in a conference session, and was first used by Tim O'Reilly in 2004 [5]. According to O'Reilly, this area which is also expressed as the concept of Web 2.0,

The idea of social media, which is the leading most popular tool that creates new media, was developed

based on the web 2.0 concept [6]. According to Boyd and Ellison [7] what makes social media environments unique is not that it allows for the users to meet strangers, but that it allows for the users to express themselves. Social media is defined as "the 21st century term which is used with the purpose of communication, cooperation and creative expression, emphasizes the social aspect of internet, and

Today social media is becoming very important and growing in the world in an unprecedented scale, as a result of which it became more complicated. [Fig. 1] gives the "Social Media Map" report prepared by

The innovative part of the report which is being published since 2013 is that in 2017 "messaging" category was added. In addition, social networks which are very popular today are included in the report as

As one of the most remarkable technological phenomena, social networks is a type of social media and its past is older than known. Social network term was first used in 1954 by Barnes to define the relation of a person with other persons in his environment. According to Barnes, social networks consist of individuals

The first site examples that suit social network definition were "Classmates.com" (1995) and "SixDegrees.com" (1997) sites. Classmates.com allowed for its users to find their past classmates

Today social network sites are member-based and interactive websites which ensure communication

between its users through innovative ways such as sending profile information such as username and photograph, sending general or online messages or sharing photograph and videos online [15][16].

who are in interaction with each other and bear psychological importance for the person [12].

whereas SixDegrees.com allowed for its users to create profile and list friends [13][14].

INTRODUCTION

a separate "networks" category.

KEY WORDS Web 2.0; Social Media; Social Network; Content Analysis

Received: 15 June 2018 Accepted: 12 Aug 2018 Published: 10 Sept 2018

*Corresponding Author Email: sezer.kanbul@neu.edu.tr

The most popular social network site today is Facebook platform which was established in 2004 by Mark Zuckerberg and his friends. [Fig. 2] gives the "Digital in 2017 Global Overview" report prepared by We Are Social and Hoot suite which shows that Facebook social network site has 1.871 billion active uses.





Fig. 1: 2017 Social Media Map (Overdrive Interactive, 2017).

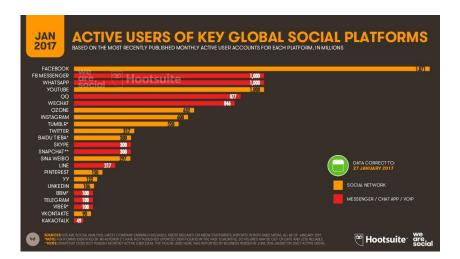


Fig. 2: Digital in 2017 Global Overview (We Are Social, 2017).

.....

Facebook is followed by Facebook Messenger and Whatsapp platform with 1 billion active users. As an instant and simultaneous mobile messaging application, WhatsApp was developed by Jan Koum, and Ukrainian living in the USA, and Brian Acton in 2009. Facebook Company purchased WhatsApp application for 19 billion dollars.

In addition, the report shows that Turkey is at the 7th rank among the 10 most active Facebook user countries whereas Istanbul is in the 5th rank. Although there are several studies in Turkey on Web 2.0, social media and social network, no content analysis has been made on these concepts, which is a deficiency. It is hoped that by describing the studies conducted on Web 2.0, social media and social network, guidance will be provided to the researchers who will study in this area.

Purpose

In this study which aims at describing the studies on Web 2.0, social media and social network conducted in Turkey between 2011 and 2017, answer is sought to the following research questions:

1. What is the distribution of studies conducted on Web 2.0, social media and social network according to years?

2. What is the distribution of studies conducted on Web 2.0, social media and social network according to institutions?



3. What is the distribution of studies conducted on Web 2.0, social media and social network according to universities?

4. What is the distribution of studies conducted on Web 2.0, social media and social network according to the level of chosen samples?

5. What is the distribution of studies conducted on Web 2.0, social media and social network according to research methods?

6. What is the distribution of studies conducted on Web 2.0, social media and social network according to data collection tools?

7. What is the distribution of studies conducted on Web 2.0, social media and social network according to subjects?

8. What is the distribution of studies conducted on Web 2.0, social media and social network according to types of tools?

9. What is the distribution of studies conducted on Web 2.0, social media and social network according to the usage of the instruments by the sample?

MATERIALS AND METHODS

Model of the research

This study was conducted with descriptive survey model. Survey model aims ad describing an existing situation as it is without trying to create any change [17].

In addition, the study includes content analysis which is a qualitative research model. As a qualitative research method, content analysis is a systematic, impartial and numerical analysis aiming at measuring the variables in a text [18].

The scope of the study

An attempt is made to analyses and explain the articles on Web 2.0, social media and social network from the perspective of a number of variables. When surveying the articles, Web 2.0, social media, social networking, social network and Facebook keywords were used. The limitation of the study is that the articles analyzed in the study are those published in Turkey until the end of May 2017. The sample of the study consists of 141 scientific articles in Turkish language from google scholar, DergiPark and Ulakbim Turkish databases.

Collection of data

In order to examine the articles, researchers created an "Article Information Collection Form". The articles were examined under 9 headings in terms of years, institutions, universities, level of chosen sample, used method, data collection tools, subject area, type of tools and usage purpose of the sample.

Analysis of data

Data obtained from studies examined with content analysis were analyzed using percentage and frequency values. The obtained data are collected in MS Excel file. As regards the data, the frequencies and percentages were calculated which would match each research question. In the end, the data obtained were made into graphics.

RESULTS

Findings

Findings obtained as a result of describing the studies on Web 2.0, social media and social network are presented in graphics below and the especially interesting points are interpreted.

Distribution of studies according to years

[Fig. 3] gives the distribution of studies in the research according to years.



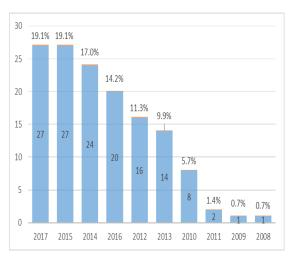


Fig. 3: Distribution of studies according to years.

.....

When [Fig. 3] is examined, it is seen that in the years 2013-14-15, studies on Web 2.0, social media and social network covered by this paper considerably increased. Distribution of the studies according to their institutions

The distribution of the institutions where the covered studies were conducted is given in [Fig. 4].

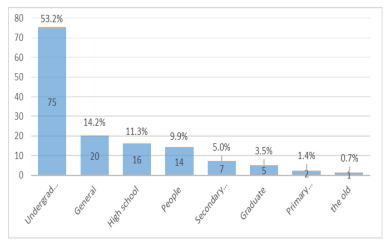


Fig. 4: Distribution of studies according to their institutions.

When [Fig. 4] is examined, it can be seen that more than half of the studies targeted undergraduate level of universities (53,2%). This data is followed by case studies which were conducted without stating any institution with 14.2 percent. Likewise, 9.9% of studies were conducted by individuals shown by "people" data who are chosen from a number of geographical regions of Turkey without stating any institution.

Distribution according to the universities where studies are conducted

The distribution of studies covered in the paper according to the universities where they were conducted is given in [Fig. 5].

An examination of [Fig. 5] shows that especially at Anatolia University (9.2%) studies on Web 2.0, social media and social network covered by the paper are published in Turkish language.

Distribution of studies according to the chosen sample level

[Fig. 6] gives the distribution of the studies in the paper according to the chosen sample level.



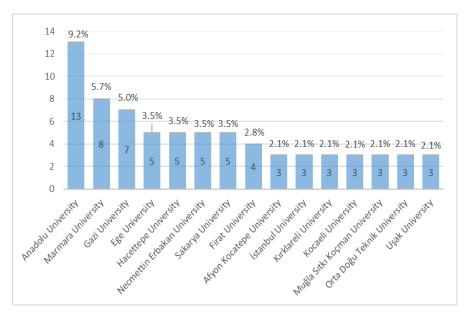


Fig. 5: Distribution of studies according to the universities where they were conducted.

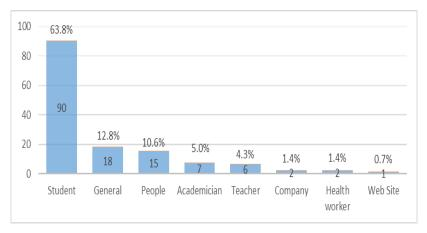


Fig. 6: Distribution of the studies according to the chosen sample level.

.....

When [Fig. 6] is examined, it can be seen that in the studies covered by the paper, most studies on Web 2.0, social media and social network are conducted by taking sample from students (63.8%).

[Fig. 7] gives the distribution of studies covered in the paper according to research models.

Distribution of studies according to research models

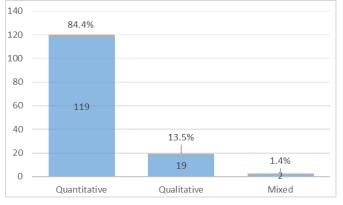


Fig. 7: Distribution of studies according to research models.

.....



When [Fig. 7] is examined, it can be seen that among the studies covered by the research, studies on Web 2.0, social media and social network are mostly conducted with quantitative methods (84.4%).

Distribution of studies according to data collection tools

[Fig. 8] gives the distribution of studies covered in the paper according to data collection tools.

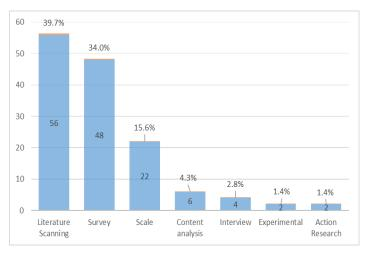


Fig. 8: Distribution of studies according to data collection tools.

.....

When [Fig. 8] is examined, it can be seen that among the studies covered by this paper, the most widely used data collection tools were literature search (39.7%) and surveys (34.0%) and that experimental studies are nearly non-existent.

Distribution of studies according to their subjects

[Fig. 9] gives the distribution of studies covered in the paper according to their subjects.

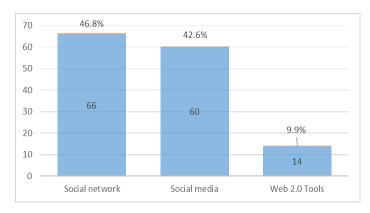


Fig. 9: Distribution of studies according to their subjects.

When [Fig. 9] is examined, it can be seen that 46.8% of the studies covered by the paper examined social networks, 42.6% studies social media and 9.9% dealt with web 2.0.

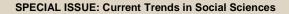
Distribution of studies according to examined types of tool

[Fig. 10] gives the distribution of studies covered in the paper according to examined types of tool.

When [Fig. 10] is examined, it can be seen that studies covered in this paper especially took Facebook (88,7%), Twitter (57,4%) and YouTube (27,7%) tools as subject and, in addition, WhatsApp was studied by 15.6% as an instant messaging tool.

Distribution of studies according to the usage purpose of the sample

[Fig. 11] gives the distribution of studies covered in the paper according to the usage purpose of the sample.





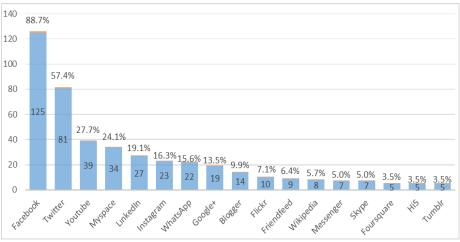


Fig. 10: Distribution of studies according to examined types of tool.

.....

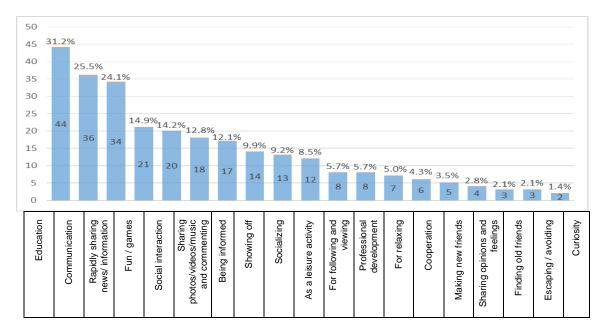


Fig. 11: Distribution of studies according to the usage purpose of the sample.

.....

When [Fig. 11] is examined, it is seen that the sample group chosen in the studies covered by the paper mostly used/wanted to use Web 2.0, social media and social network for education purposes (31.2%) followed by communication (25.5%) and fast news/information sharing.

DISCUSSION

The number of articles published in Turkey between the years 2011 and 2017 on web 2.0, social media and social network are examined. A total of 141 scientific articles are reached. The results are given, interpreted and some recommendations are made.

It is concluded that the number of studies increased considerably in the years 2013-14-15, that undergraduate level of universities were targeted by 53.2% and that especially in Anatolia University (9.2%) many studies were conducted on web 2.0, social media and social network tools.

In the study, it is concluded that especially students were chosen as sample (63.8%) to study web 2.0, social media and social network. There are several studies conducted on students in 2016-2017 in the literature which support this result [19][20][21]. Data were obtained indicating that researchers should also conduct scientific studies on teachers, scholars, managers and families.



It is concluded that the studies on web 2.0, social media and social network were mostly conducted using quantitative methods (84.4%). Data were obtained indicating that it is needed that researchers who will study in this area should conduct their studies with mixed and qualitative data.

It is concluded that studies mostly used literature search (39.7%) and surveys (34.0) and experimental studies were almost non-existent. More experimental studies can be conducted on web 2.0, social media and social network by researchers.

It is concluded that studies 46.8% of the studies were on social networks, 42.6% were on social media and 9.9% were on Web 2.0. The fact that Facebook social network has the highest number of active users in the world and in Turkey was the most important factor in obtaining this result [22].

It is concluded that studies mostly examined Facebook (88,7%), Twitter (57,4%) and YouTube (27,7%) tools as well as an instant messaging tool, WhatsApp, with 15.6 percent. Today wide communication networks are established with the help of several social media tools such as Facebook, Twitter, LinkedIn, Google+, YouTube etc. which allows for rapid sharing spreading and even debating on any content; these facilities allow for the intense usage of such tools. In addition, scientific studies can be conducted by researchers on mobile instant messaging applications (WhatsApp, Viber, Snapchat etc.) whose popularity is increasing rapidly.

It is concluded that the sample group chosen in the studies used/wanted to use web 2.0, social media and social network mostly for education (31.2%), communication (25.5%) and rapid sharing of news/information (24.1%). Social media has many features that can improve education processes. Users can use social netork structures for different purposes. Social networks can generally be used for effectively sharing materials, following daily events, news, persons or groups, and participating in discussion media to support cooperative learning, researching, discussion skills, questioning, critical thinking and problem solving skills [23][24][25][26].

CONFLICT OF INTEREST There is no conflict of interest.

ACKNOWLEDGEMENTS None

FINANCIAL DISCLOSURE None

REFERENCES

- Erdoğan M, Kurt A. [2016] A Review of Researches on Evaluation of Teachers in Turkey; Dimensions and Methodologies. Contemporary Educational Researches Journal. 6(1):21-29. doi: https://doi.org/10.18844/cerj.v6i1.489.
- [2] Kanışlı E. [2013] Social Media as a tool for communication with target group and stakeholders: Gaziosmanpaşa University (GOU) sample. Sosyal ve Beşeri Bilimler Dergisi. Cilt. 5(2):1309-8012 (Online).
- [3] Baglama B, Yikmis A, Demirok MS. [2017] Special education teachers'views on using technology in teaching mathematics. European Journal of Special Education Research. 2(5):120-134.
- [4] Abdugulova Z. [2017] Allowing Schools Access to Affordable Computers. How Schools Can Benefit from Switching to Inexpensive, Cloud-Based Computing Technologies. International Journal of Learning and Teaching. 9(3):326-331. doi: https://doi.org/10.18844/ijlt.v9i3.507.
- [5] O'Reilly T. [2005] What is Web2.0? Design Patterns and business models for the next generation of software. From http://www.oreillynet.com/pub/a/oreilly/tim/news/2005/0 9/30/what-is-web-20.html.
- [6] Ermiş S. [2016] Desing in new media practices: A review on facebook ads as a social network. Global Journal of Arts Education. 6(1):20-25. doi:10.18844/gjae.v6i1.614.
- [7] Boyd DM. ve Ellison NB. [2008] Social Network Sites: Definition, History and Scholarship, Jounal of Computer-Mediated Communication. 13(1):210-230.
- [8] Dabbagh N, ve Kitsantas A. [2011] Personal learning environments, social media, and self-regulated learning: A natural formula for connecting formal and informal learning. Internet and Higher Education. 15(1):3-8. doi: 10.1016/j.iheduc.2011.06.002.

- [9] Uzunboylu H, Tugun V. [2016] Validity and Reliability of Tablet Supported Education Attitude and Usability Scale. Journal of Universal Computer Science. 22(1):82-93.
- [10] Caliskan S, Ozcan D. [2017] Determination of self-efficacy perceptions of special education teacher candidates towards computer course. Ponte. 73(6):213-223.
- [11] Overdrive Interactive. [2017] Social Media Map from https://www.ovrdrv.com/social-media-map/.
- [12] Aksüt MS, Ateş S, Balaban. [2011] Lise öğrencilerinin sosyal paylaşım sitelerine ilişkin tutumları" XVI. Türkiye'de İnternet Konferansı, 30 Kasım-2 Aralık, Bornova, İzmir.
- [13] Bicen H, Uzunboylu H. [2013] The Use of Social Networking Sites in Education: A Case Study of Facebook. Journal of Universal Computer Science. 19(5):658-671.
- [14] Onyecchi GC, Abeysinghe G. [2009] Adaption of Web Based Collaboration Tools in The Enterprise: Challenges and Opportunities, In:CTTT, 15-16. December Dubai.
- [15] Pempek TA, Yermolayeva YA, Calvert SL. [2009] College students' social networking experiences on Facebook. Journal of Applied Developmental Psychology. 30(3):227-238.
- [16] Uzunboylu H, Hursen C, Ozuturk G, Demirok M. [2015] Determination of Turkish University Students' Attitudes for Mobile Integrated EFL Classrooms in North Cyprus and Scale Development: ELLMTAS. Journal of Universal Computer Science. 21(10):1283-1296.
- [17] Karasar N. [1998] Bilimsel Araştırma Yöntemi. Ankara: Nobel Yayın Dağıtım.
- [18] Yıldırım A, Şimşek H. [2005] Qualitative research methods in social sciences. Ankara: Seçkin Publishing.
- [19] Bulu S, Numanoglu M, Keser H. [2016] Examination of the attitudes of middle school students towards social media. Cypriot Journal of Educational Sciences. 11(1):43-48. doi:10.18844/cjes.v11i1.432.



- [20] Zein R, Lababidi H, Dimashkieh M. [2017] Exploring the use of social networking tools among Lebanese students. Global Journal of Information Technology: Emerging Technologies. 7(1):23-32. doi:10.18844/gjit.v7i1.1936.
- [21] Yuzer T, Firat M, Dincer G. [2016] Use of Social Networks in Open and Distance Education: What Sociology Students Share? New Trends and Issues Proceedings on Humanities and Social Sciences. 2(3). doi:10.18844/gjhss.v2i3.1052.
- [22] We Are Social, ve Hootsuite. [2017] Digital in 2017 Global Overview from https://wearesocial.com/specialreports/digital-in-2017-global-overview.
- [23] Carranza Alcántar M. [2016] Teaching experience in university students using social networks. World Journal on

Educational Technology: Current Issues. 8(3):224-230. doi:10.18844/wjet.v8i3.700.

- [24] Ceker E, Uzunboylu H. [2016] Comparing ICT Oriented Phd Research in Turkey with Recent ICT Research Trends. Procedia Computer Science. 102:90-97.
- [25] Bektaş Ç, Fayad R. [2017] Learning framework using social media networks Global Journal of Information Technology: Emerging Technologies. 7(1). https://doi.org/10.18844/gjit.v7i1.1933.
- [26] Tiryakioğlu F, Erzurum F. [2011] Bir Eğitim Aracı Olarak Ağların Kullanımı. 2nd International Conference on New Trends in Education and Their Implications. 27-29. Antalya-Turkey.